

## Vertical sliding single hung window Motorised 2 pane bottom fixed Balustrade

## Features:

Sashless pane of glass moves within it's own plane

Bottom fixed, top sliding pane

Bottom pane fixed to prevent egress to outside areas

Provides protection from falling

Removable midseal closes off winter draughts

Motorised sliding pane can be controlled via wall mounted switches, remote controls, home automation or a combination of all 3

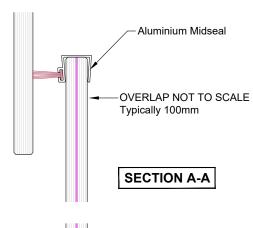
## Specifications:

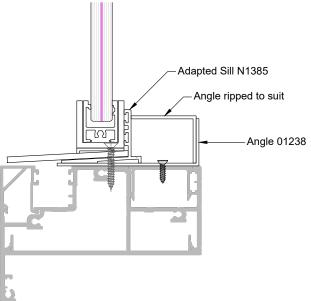
Frame height from 1500mm

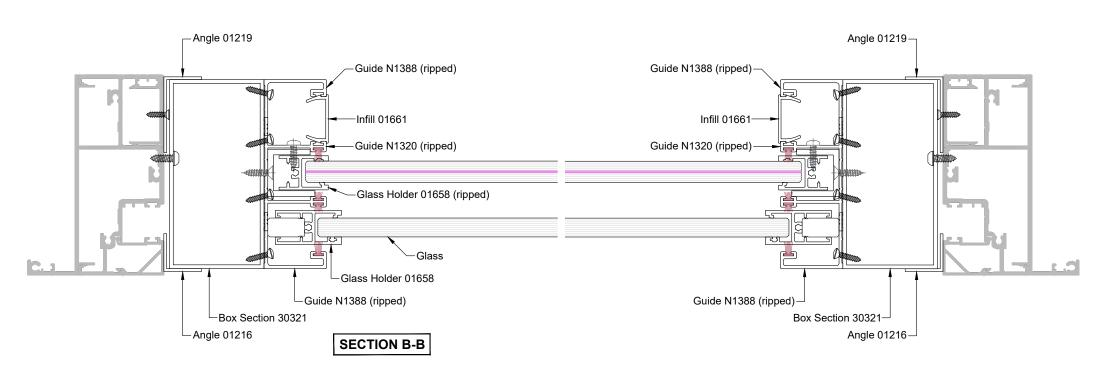
Frame width from 1150mm

Laminated, toughened or Low E glass available as standard

Most powder coated and anodised aluminium finishes available as standard







Neotechnical Industries Ltd				
9 McDonald St, Sandringham,				
Auckland.				
Phone: 09 815 0481				
Email: info@shugg.co.nz				
www.shugg.co.nz				

Frame Type	APL 106 Architectural Casement	Drawing name	MT101_BA1 Scale	1:2
Section	A:A & B:B	Date drawn	14-09-21 Revision	001
Notes	-	Window style	Single Hung Balustrade	
Notes	-	Window format	Commercial Motorised	
Notes	-	Glazing	Single / L.S.G. Thickness	10/11.2mm